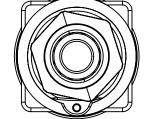
G

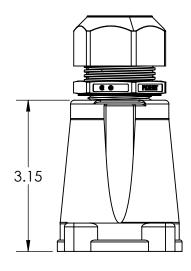


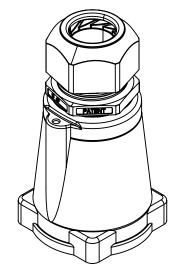
Е

F

D

С





В

А

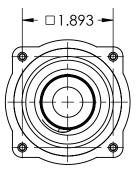
1

2

3

4

PART NUMBER	CABLE RANGE
712P0BP6	.350" TO .520"
712P0CP5	.520" TO .680"
712P0DP4	.680" TO .980"
712P0EP4	.980" TO 1.260"



TOLERANCES UNLESS OTHERWISE SPECIFIED		MELTRIC					
	ENGLISH						
32/ MAX	ENGLIGHT	DRAWN	APPROVED	DRAWING TITLE:			
GROUND SURFACES	0.X ±0.05			POLY HANDLE WITH CORD GRIP			6
ANGLE TOLERANCE ±1°	0.XX ±0.01	DATE:		SCALE	MATERIAL:		1
REMOVE BURRS & SHARP EDGES TO .015 MAX.	0.XXX ±0.001			NTS	BLUE POLY		
DIMENSIONS SHOWN IN OVALS		SHEET:			PART NUMBER	REVISION	
ARE INSPECTION DIMENSIONS.] OF]		712P0>	xPx		

M:\Photo Library\Website\drawings\sz2-acc\

5